



Financial Results for 1Q

for the Fiscal Year Ending March 31, 2009

July 31, 2008 NEC Corporation

CAUTIONARY STATEMENTS:

This material contains forward-looking statements pertaining to strategies, financial targets, technology, products and services, and business performance of NEC Corporation and its consolidated subsidiaries (collectively "NEC"). Written forward-looking statements may appear in other documents that NEC files with stock exchanges or regulatory authorities, such as the Director of the Kanto Finance Bureau, and in reports to shareholders and other communications. NEC is relying on certain safe-harbors for forward-looking statements in making these disclosures. Some of the forward-looking statements can be identified by the use of forward-looking words such as "believes," "expects," "may," "will," "should," "seeks," "intends," "plans," "estimates," "targets," "aims," or "anticipates," or the negative of those words, or other comparable words or phrases. You can also identify forwardlooking statements by discussions of strategy, beliefs, plans, targets, or intentions. Forward-looking statements necessarily depend on currently available assumptions, data, or methods that may be incorrect or imprecise and NEC may not be able to realize the results expected by them. You should not place undue reliance on forward-looking statements, which reflect NEC's analysis and expectations only. Forward-looking statements are not guarantees of future performance and involve inherent risks and uncertainties. A number of important factors could cause actual results to differ materially from those in the forward-looking statements. Among the factors that could cause actual results to differ materially from such statements include (i) global economic conditions and general economic conditions in NEC's markets, (ii) fluctuating demand for, and competitive pricing pressure on, NEC's products and services, (iii) NEC's ability to continue to win acceptance of NEC's products and services in highly competitive markets, (iv) NEC's ability to expand into foreign markets, such as China, (v) regulatory change and uncertainty and potential legal liability relating to NEC's business and operations, (vi) NEC's ability to restructure, or otherwise adjust, its operations to reflect changing market conditions, (vii) movement of currency exchange rates, particularly the rate between the yen and the U.S. dollar, and (viii) impact of any regulatory action or legal proceeding against NEC. Any forwardlooking statements speak only as of the date on which they are made. New risks and uncertainties come up from time to time. and it is impossible for NEC to predict these events or how they may affect NEC. NEC does not undertake any obligation to update or revise any of the forward-looking statements, whether as a result of new information, future events, or otherwise.

The management targets included in this material are not projections, and do not represent management's current estimates of future performance. Rather, they represent targets that management will strive to achieve through the successful implementation of NEC's business strategies.

Finally, NEC cautions you that the statements made in this material are not an offer of securities for sale. Absent registration or an exemption from registration under the applicable securities laws, securities may not be offered or sold in any jurisdiction in which registration is required.



I. Overview of Financial Results

Financial Results for 1Q

On target to meet goals of FY March 2009

- Operating income: 4.1 billion yen
 - Surpassed 1Q target: IT Products, Semiconductors
 - Short of 1Q target: Network Systems

Realization of growth strategy measures

- Promoted alliances and M&A for global expansion
 - Acquisitions: NetCracker, OCC, Linecom
 - Established "SAP Global Competence Center"
- Expanded the number of new mobile handset models
 - > Achieved 1Q target of 1.6 million units

Financial Summary (Overview)

(Billions of yen)

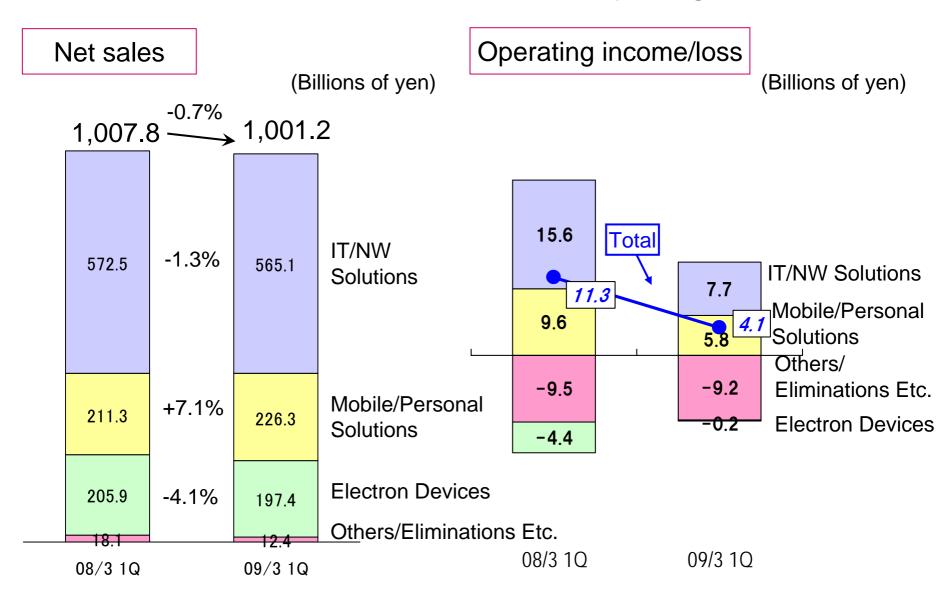
	1Q						
	FY08/3	FY09/3	YOY		FY08/3	FY09/3	YOY
	Actual	Actual	101		Actual	Forecast	101
Net sales	1,007.8	1,001.2	- 0.7%		2,140.6	2,150	+0.4%
Operating income	11.3	4.1	-7.2		27.4	30	+2.6
(% to Net sales)	1.1%	0.4%			1.3%	1.4%	
Ordinary income	8.2	7.1	-1.2		9.8	12	+2.2
Net income	1.0	0.5	-0.5		-4.7	-4	+0.7

*Forecasts as of July 31, 2008

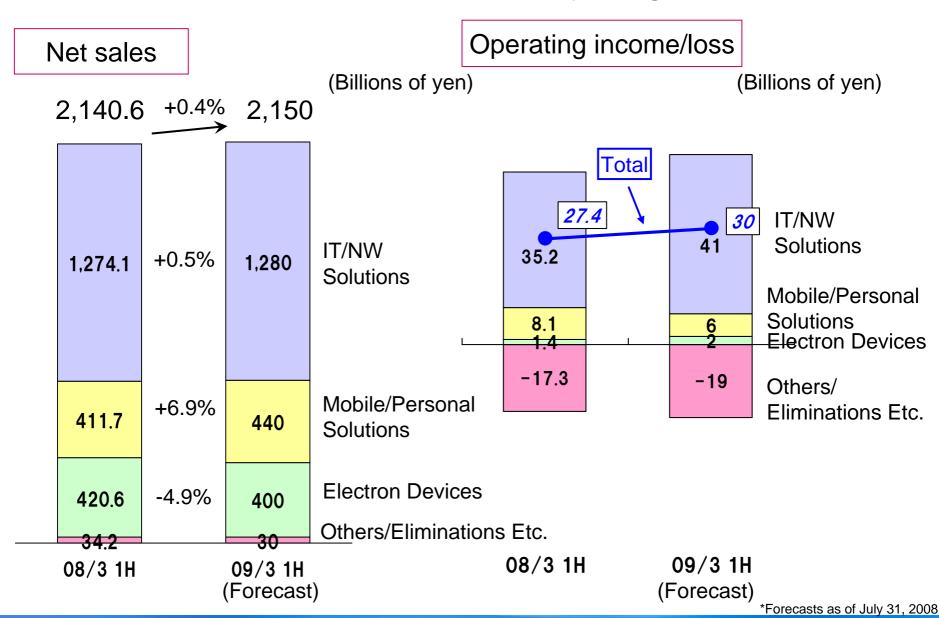


II. Segment Information

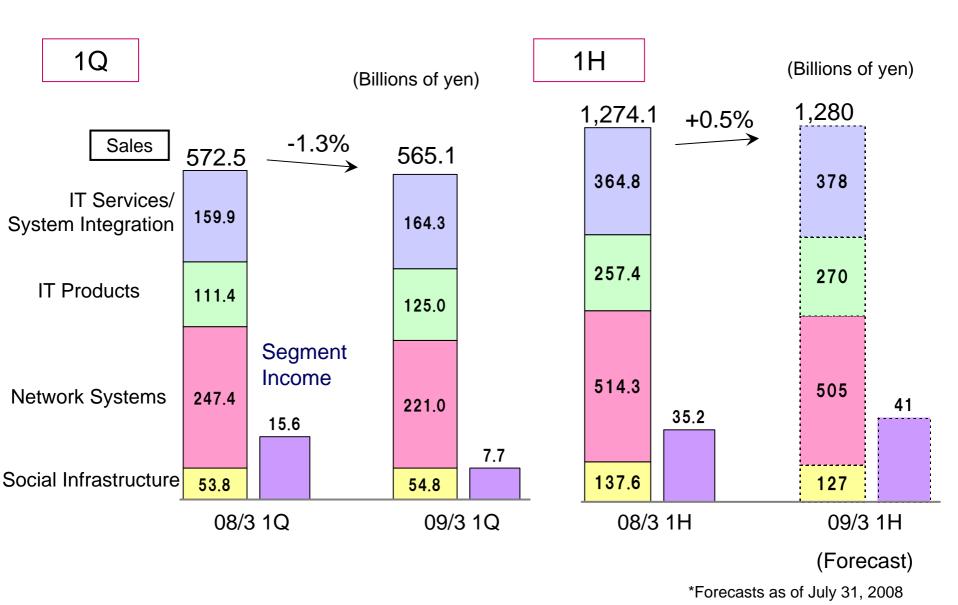
1Q Financial Performance by Segment



1H Financial Forecast by Segment



IT/Network Solutions Business



© NEC Corporation 2008 Page 9 Empowered by Innovation NEC

IT/Network Solutions Business

IT Services/System Integration

♦ Market Conditions

Steady IT investment in Japan despite an uncertain economy

♦NEC Business

- Sales increased mainly in manufacturing and public sectors
- Continued efforts to improve profitability through "SI Innovation"

IT Products

♦ Market Conditions

Steady demand under continued pricing pressures

♦NEC Business

- Profits from mainframe sales through IT system renewal
- Continued strengthening of innovative new products



IT/Network Solutions Business

Network Systems

♦ Market Conditions

- Construction of Next Generation Networks progressing favorably
- Continued cutbacks in Capex by domestic mobile operators
- •Stronger yen, fierce competition and price reductions advanced in global markets

♦NEC Business

- Increase in NGN related sales including network software, optical transport, routers and switches
- Stronger yen and fierce competition negatively impact overseas sales
- •A stronger yen and focus on developing new products for global markets influences sales and profit declines

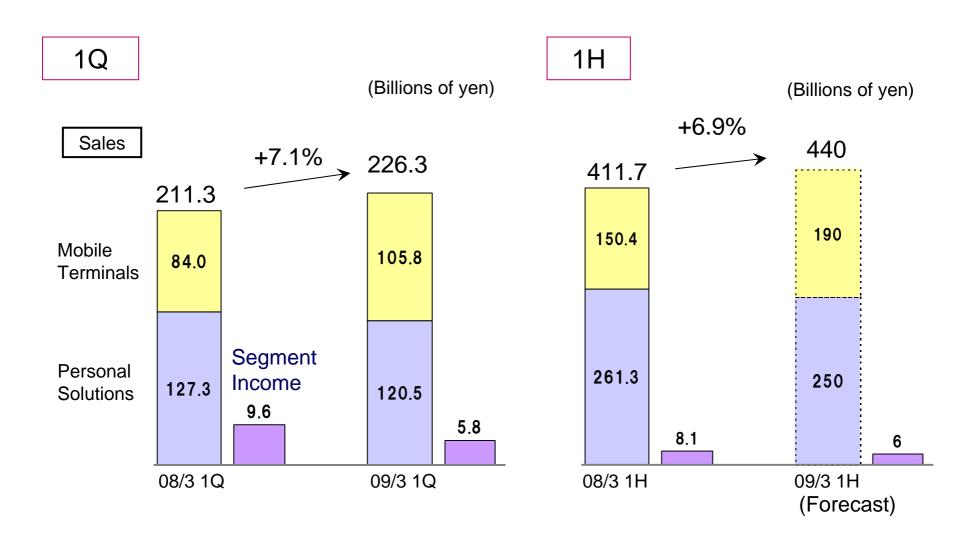


NEC started construction of an optical submarine cable system called "Unity"

<Highlights of 1Q>

- Acquisition of NetCracker: aiming to globally expand management systems business
- Acquisition of OCC: stabilizing the provision of submarine cable systems
- •Provide platform supporting NTT DOCOMO's "Home U" FMC services

Mobile/Personal Solutions Business



*Forecasts as of July 31, 2008

Mobile/Personal Solutions Business

Mobile Terminals:

♦ Market Conditions

- Prolonged handset renewal cycle constricts market size
- Greater handset diversification (e.g. adoption of full-size touch screens, brand-collaboration models)

♦NEC Business

- 1.6 million units shipped in 1Q (30% increase from the same period last year)
 Enhanced development capabilities and announced 8 new models to meet diversifying user needs
 - Garnered strong customer response; especially in 'slim one-seg' handsets
- Restart handset sales to SOFTBANK MOBILE

Personal Solutions:

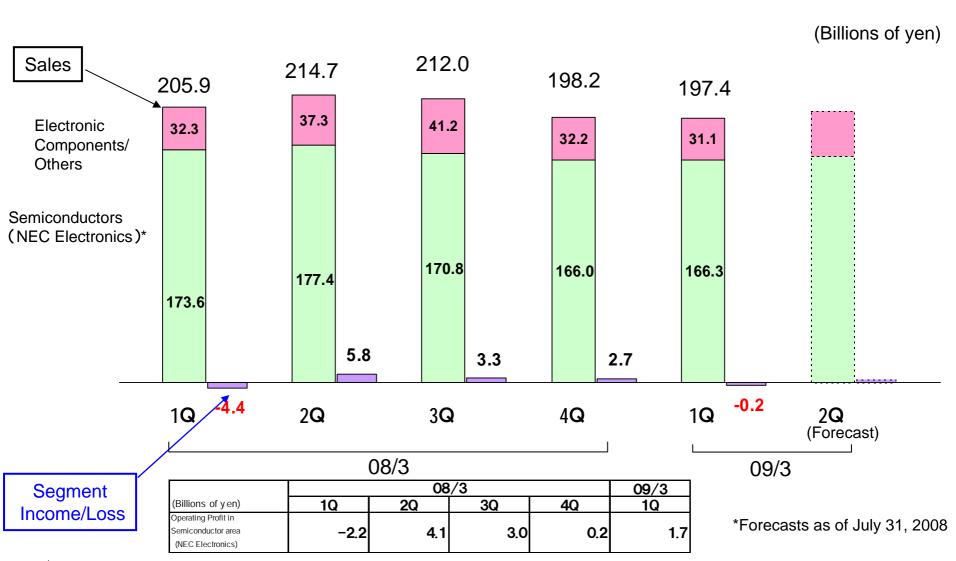
♦ Market Conditions

- Japanese PC market expanded slightly yoy in both consumer and enterprise areas
- · Competition intensified and price reductions advanced

♦NEC Business

Secured profitability in domestic PC business

Electron Devices Business



^{*}The results for the area of Semiconductors are the official public figures of NEC Electronics Corporation, which are prepared in accordance with U.S. GAAP. The difference that arises as a result of the adjustment to Japan GAAP is included in Electronic Components and Others.

Empowered by Innovation

